EURO CW CREMONE



Functions

Cremone for curtain walls with 90° (two-way) and opening/closing positioning notch.



Online data sheet

Technical Features

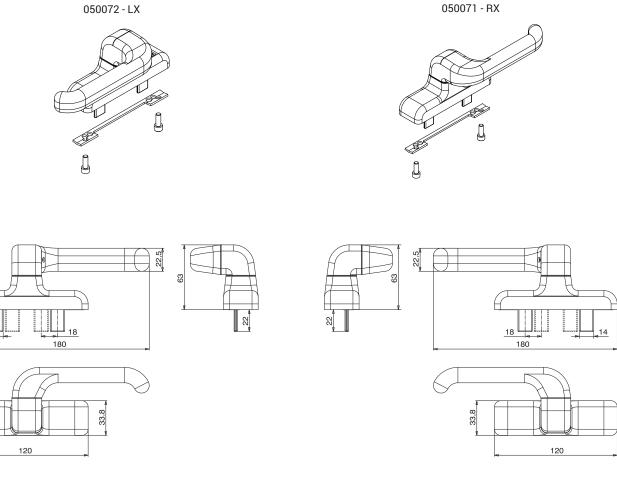
The use of high quality die-cast materials and the GIESSE painting system guarantee excellent mechanical performance, together with colour uniformity and good abrasion resistance.

EURO CW cremones are designed for installation with C/C distance 98 mm, but can easily be adapted for fixing with a C/C distance of 104 mm and 84 mm. The special form of the pull handle makes it easy to insert the hand, thus allowing the handling of large-size sashes.

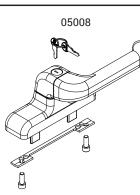
Materials

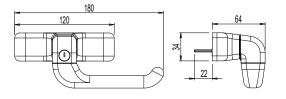
Handle in die-cast aluminium Cremone case, gear, racks and sliding parts in diecast zamak. Offset block and plate in die-cast zamak Hostaform internal sheathing Spring, screw and fixing plate in stainless steel

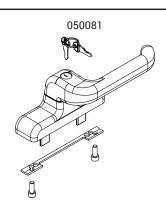
050071 - RX

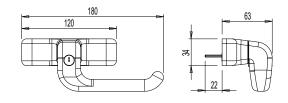




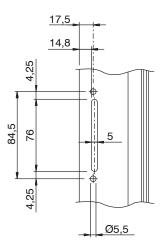






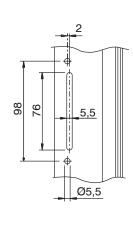


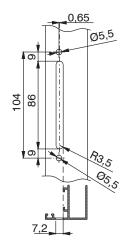
C/C distance machining 84.5 mm



C/C distance machining 98 mm

C/C distance machining 104 mm





| ltem code | Description | Version | Hand | C/C distances | Operation | Pull handle 0° | Pull handle 90° | Base Raw | Anodised Elox | Painted | Trend/Gold Brass | Pieces per pack |
|-----------|----------------------------|---------|-----------------|---------------|-----------|----------------|-----------------|----------|------------------|---------|---------------------|--------------------|
| 050071 | EURO CW2 CREMONE-RIGHT | | rx | 104 - 98 - 84 | two-way | Closed | open | Х | | Х | | 5 |
| 050072 | EURO CW2-LEFT CREMONE | | lx | 104 - 98 - 84 | two-way | Closed | open | Х | | Х | | 5 |
| 05008 | EURO KEY CW2 CREMONE | Key | RH (reversible) | 104 - 98 - 84 | two-way | Closed | open | Х | | Х | | 5 |
| 050081 | EURO KEY CW2 CREMONE-RIGHT | Key | rx | 104 - 98 - 84 | two-way | Closed | open | Х | | Х | | 5 |