LIMITY ARMS

Functions

Accessory utilised to limit opening of the sash when movement of the sash is restricted by obstacles such as uprights or walls.

Online data sheet

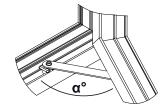


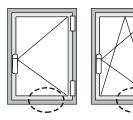
Technical Features

Sliding plate friction adjustable by means of grub screw provided. Can be fitted to side-hung or tilt-and-turn casements. Equipped with a spring-loaded manual quick release. Stop plate fitted with two grub screws to prevent slippage.

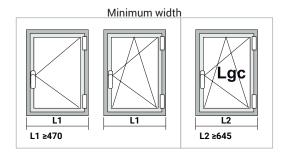
Materials

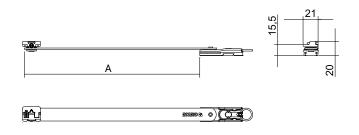
Stainless steel arm
Stainless steel spring lever
Pins, washers and grub screw in stainless steel
GS SILVER PLUS frame coupling cam and frame
striker in zamak
Fibreglass reinforced polyamide slider
Extruded aluminium stop plate











Item code	Description	PROFILE CROSS - SECTION	A (mm)	L1 (mm)	L2 (mm)	α°	Load capacity as limiter (kg)	Base Raw	Items per pack
02038	LIMITY ARM	C001-C004-C013- C015-C016	250	470	645	120°	80	Χ	10
02039	LIMITY ARM	C001-C004-C013- C015-C016	150	325	500	90°	80	Х	10